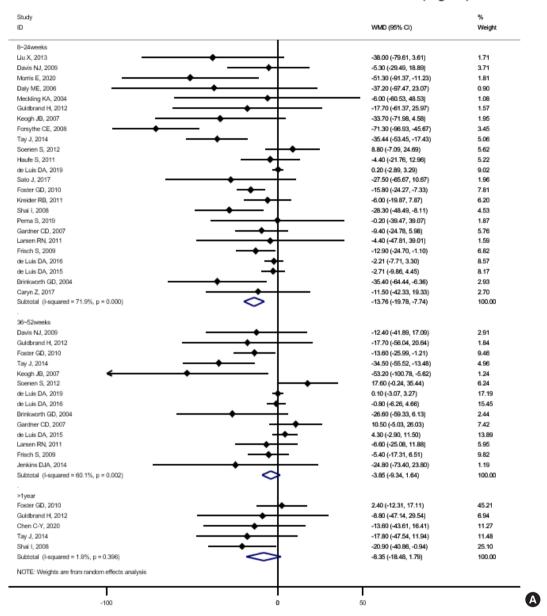


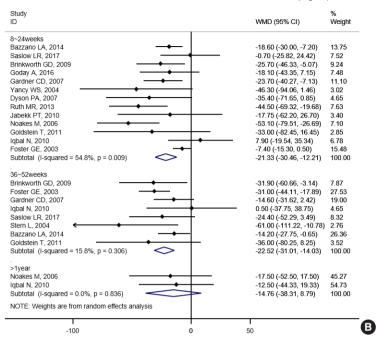
TG (mg/dL)/mLCD



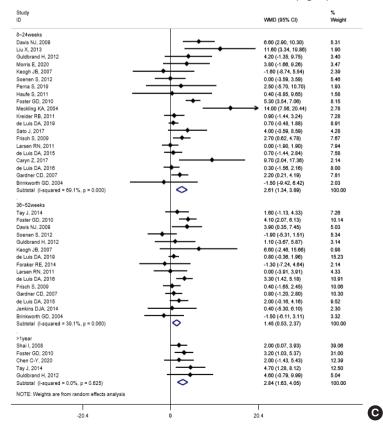
Supplementary Fig. 7. Effects of carbohydrate-restricted diets on serum lipid profile in adults with overweight/obesity. (A) Moderately-low or low carbohydrate diet (mLCD) on triglycerides (TG). (B) Very-low carbohydrate diet (VLCD) on TG. (C) mLCD on high-density lipoprotein cholesterol (HDL-C). (D) VLCD on HDL-C. (E) mLCD on low-density lipoprotein cholesterol (LDL-C). (F) VLCD on LDL-C. WMD, weighted mean difference; CI, confidence interval. (Continued to the next page)



TG (mg/dL)/VLCD



HDL-C (mg/dL)/mLCD

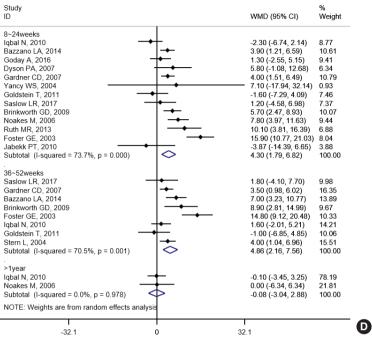


Supplementary Fig. 7. Continued.

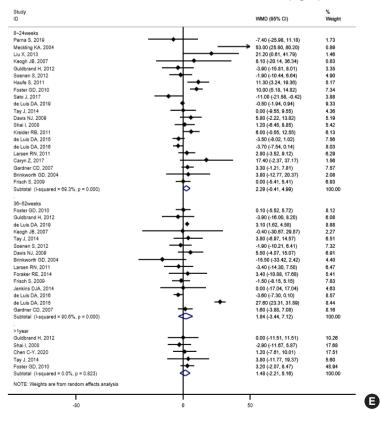
(Continued to the next page)





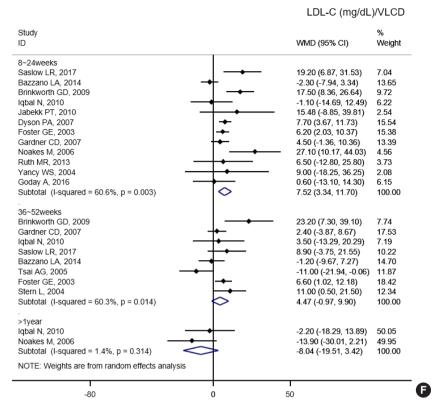


LDL-C (mg/dL)/mLCD



(Continued to the next page)





Supplementary Fig. 7. Continued.